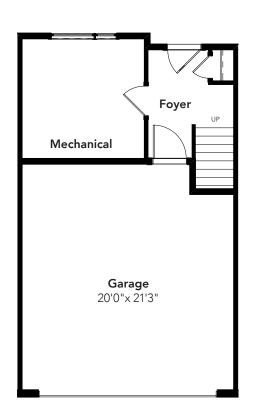
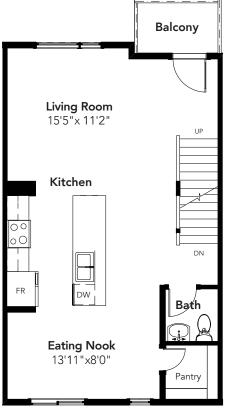
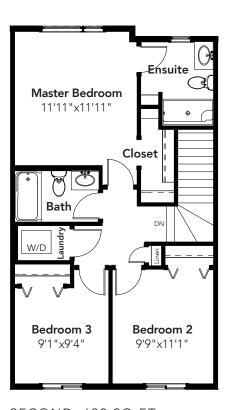
PRESCOTT 9 FOOT MAIN FLOOR

1448 SQ FT 3 BEDS 2.5 BATHS 20' WIDE







BASEMENT: 104 SQ FT

MAIN: 652 SQ FT

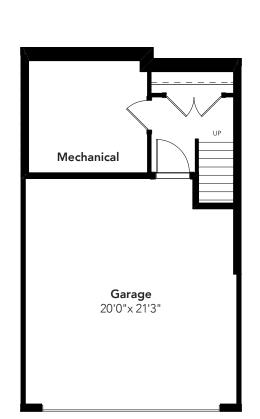
SECOND: 692 SQ FT

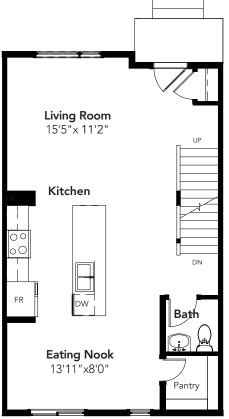
☐ WALK-OUT MODEL

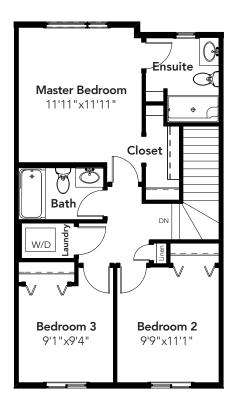


PRESCOTT 9 FOOT MAIN FLOOR

1448 SQ FT 3 BEDS 2.5 BATHS 20' WIDE







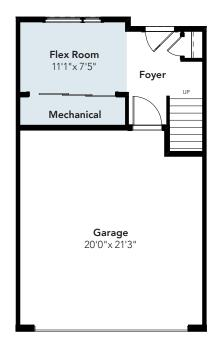
BASEMENT: 104 SQ FT

☐ NON WALK-OUT MODEL

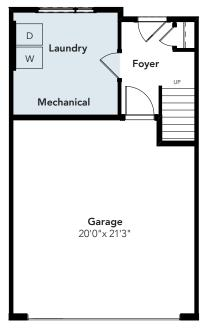
MAIN: 652 SQ FT

SECOND: 692 SQ FT

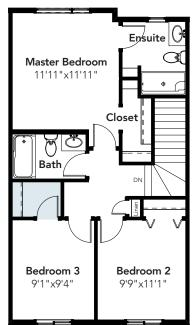


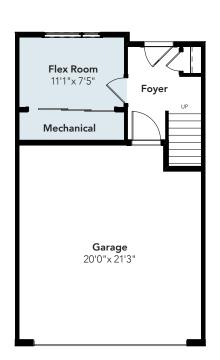


OPEN FLEX ROOM
BASEMENT 201 SQ FT

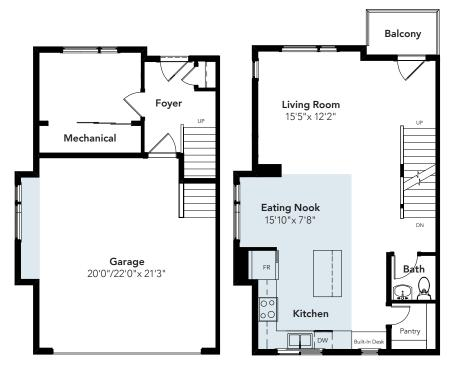


☐ LAUNDRY IN MECH ROOM



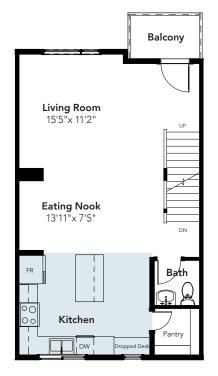


☐ ENCLOSED FLEX ROOM BASEMENT 201 SQ FT



☐ HIGH VISIBILITY END UNIT





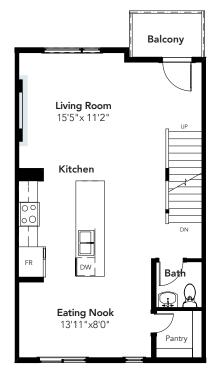




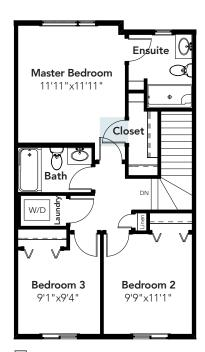
CENTER L-SHAPED KITCHEN



HALF BATH & PANTRY FLIPPED







☐ CLOSET DOOR

