

4 BEDS 3 BATHS 2015-2209 SQ FT 24' WIDE



MAIN FLOOR : 928 SQ FT

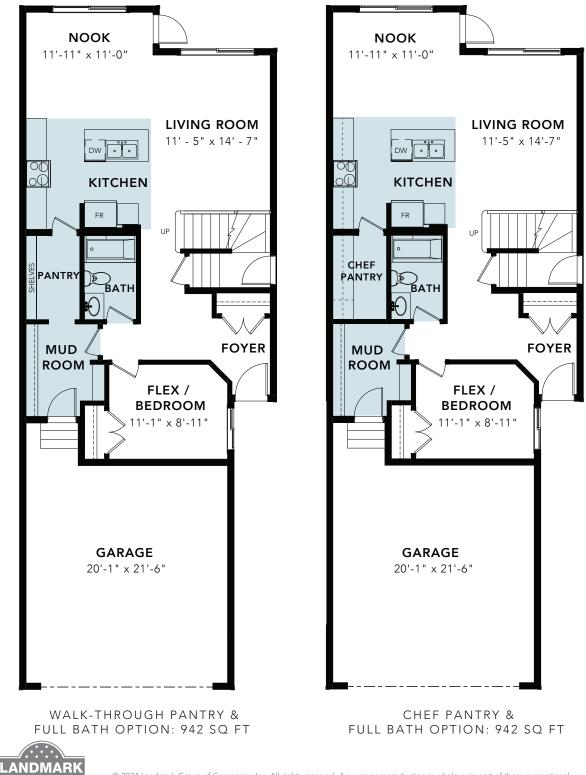
SECOND FLOOR: 1087 SQ FT



© 2024 Landmark Group of Companies Inc. All rights reserved. Any use or reproduction in whole or in part of these promotional materials without the prior written authorization of Landmark Group of Companies Inc. is strictly prohibited. Floor plans, specifications, pricing and dimensions shown are approximate and subject to change without notice. Artist rendering shown. Interior room dimensions are taken from outside of walls. Revised on 01/16/2024.

OPTIONS

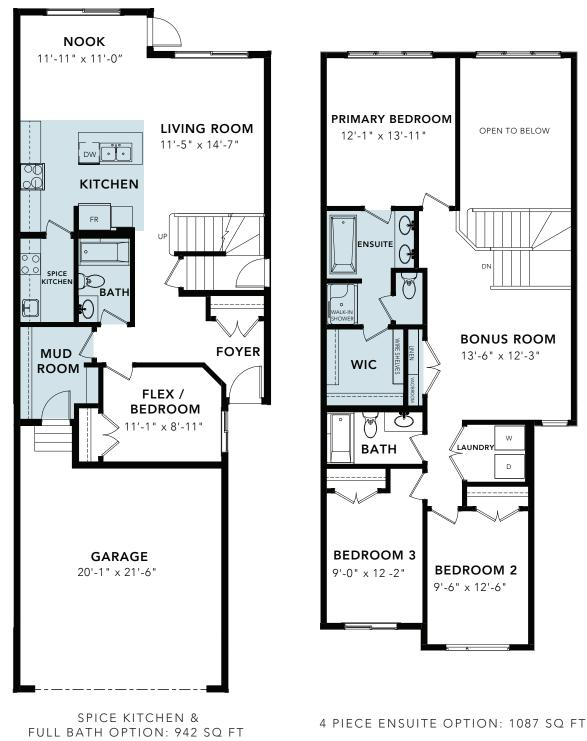
4 BEDS 3 BATHS 2015-2209 SQ FT 24' WIDE



HOMES it's what's inside © 2024 Landmark Group of Companies Inc. All rights reserved. Any use or reproduction in whole or in part of these promotional materials without the prior written authorization of Landmark Group of Companies Inc. is strictly prohibited. Floor plans, specifications, pricing and dimensions shown are approximate and subject to change without notice. Artist rendering shown. Interior room dimensions are taken from inside of walls. Garage dimensions are taken from outside of walls. Revised on 01/16/2024.

OPTIONS

4 BEDS 3 BATHS 2015-2209 SQ FT 24' WIDE





© 2024 Landmark Group of Companies Inc. All rights reserved. Any use or reproduction in whole or in part of these promotional materials without the prior written authorization of Landmark Group of Companies Inc. is strictly prohibited. Floor plans, specifications, pricing and dimensions shown are approximate and subject to change without notice. Artist rendering shown. Interior room dimensions are taken from inside of walls. Garage dimensions are taken from outside of walls. Revised on 01/16/2024.

4 BEDS 3 BATHS 2015-2209 SQ FT 24' WIDE

ENSUITE PRIMARY BEDROOM 13'-8" / 11'-11" x 16'-7" đ WIC -----**BONUS ROOM** DN 12'-9" x 11'-11" LINEN **BEDROOM 5** D 9'-9" x 9'-5" LAUNDRY w ð SHE BATH STORAGE SHELVES **BEDROOM 3** 9'-6" x 11'-11" **BEDROOM 2** 9'-6" x 11'-11"

OPTIONS

5 BEDROOM OPTION: 1267 SQ FT



© 2024 Landmark Group of Companies Inc. All rights reserved. Any use or reproduction in whole or in part of these promotional materials without the prior written authorization of Landmark Group of Companies Inc. is strictly prohibited. Floor plans, specifications, pricing and dimensions shown are approximate and subject to change without notice. Artist rendering shown. Interior room dimensions are taken from inside of walls. Garage dimensions are taken from outside of walls. Revised on 01/16/2024.

OPTIONS

4 BEDS 3 BATHS 2015-2209 SQ FT 24' WIDE



EXTENDED PRIMARY BEDROOM OPTION: 1105 SQ FT

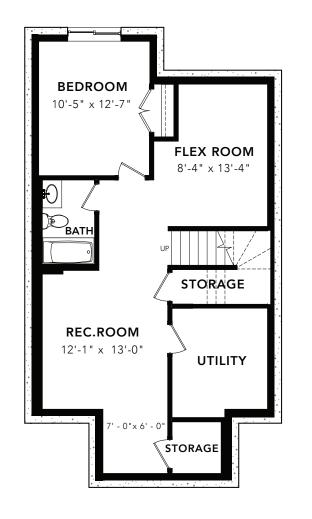




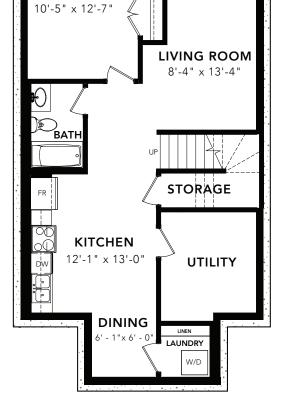
© 2024 Landmark Group of Companies Inc. All rights reserved. Any use or reproduction in whole or in part of these promotional materials without the prior written authorization of Landmark Group of Companies Inc. is strictly prohibited. Floor plans, specifications, pricing and dimensions shown are approximate and subject to change without notice. Artist rendering shown. Interior room dimensions are taken from inside of walls. Garage dimensions are taken from outside of walls. Revised on 11/16/2024.

OPTIONS

4 BEDS 3 BATHS 2015-2209 SQ FT 24' WIDE



BASEMENT DEVELOPMENT OPTION: 674 SQ FT



BEDROOM

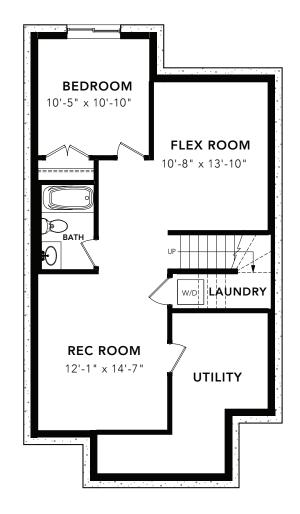
BASEMENT SUITE OPTION: 674 SQ FT



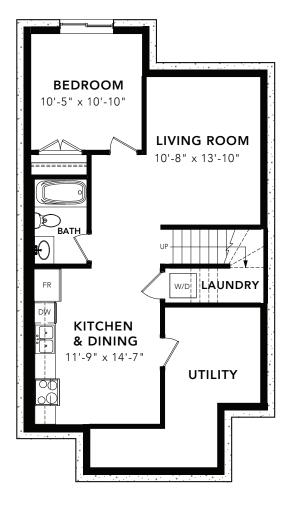
© 2024 Landmark Group of Companies Inc. All rights reserved. Any use or reproduction in whole or in part of these promotional materials without the prior written authorization of Landmark Group of Companies Inc. is strictly prohibited. Floor plans, specifications, pricing and dimensions shown are approximate and subject to change without notice. Artist rendering shown. Interior room dimensions are taken from inside of walls. Garage dimensions are taken from outside of walls. Revised on 01/16/2024.

OPTIONS

4 BEDS 3 BATHS 2015-2209 SQ FT 24' WIDE



EXTENDED PRIMARY BEDROOM BASEMENT DEVELOPMENT OPTION: 632 SQ FT



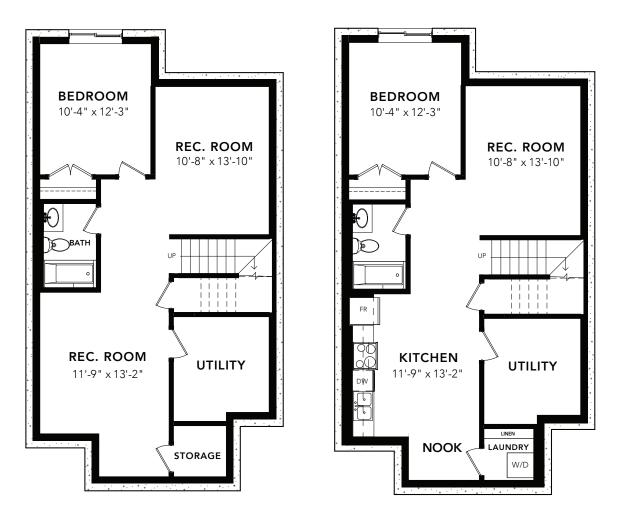
EXTENDED PRIMARY BEDROOM BASEMENT SUITE OPTION: 632 SQ FT



© 2024 Landmark Group of Companies Inc. All rights reserved. Any use or reproduction in whole or in part of these promotional materials without the prior written authorization of Landmark Group of Companies Inc. is strictly prohibited. Floor plans, specifications, pricing and dimensions shown are approximate and subject to change without notice. Artist rendering shown. Interior room dimensions are taken from inside of walls. Garage dimensions are taken from outside of walls. Revised on 01/16/2024.

OPTIONS

4 BEDS 3 BATHS 2015-2209 SQ FT 24' WIDE



5 BEDROOM BASEMENT DEVELOPMENT OPTION: 687 SQ FT 5 BEDROOM BASEMENT SUITE OPTION: 687 SQ FT



© 2024 Landmark Group of Companies Inc. All rights reserved. Any use or reproduction in whole or in part of these promotional materials without the prior written authorization of Landmark Group of Companies Inc. is strictly prohibited. Floor plans, specifications, pricing and dimensions shown are approximate and subject to change without notice. Artist rendering shown. Interior room dimensions are taken from inside of walls. Garage dimensions are taken from outside of walls. Revised on 01/16/2024.